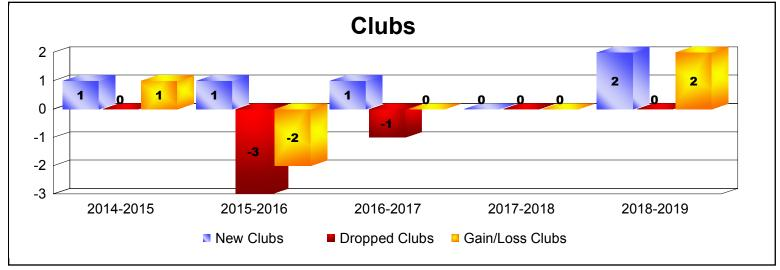
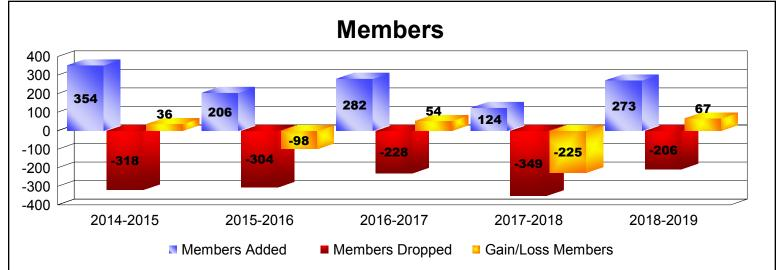
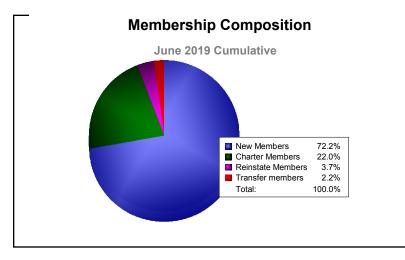
District 51 O

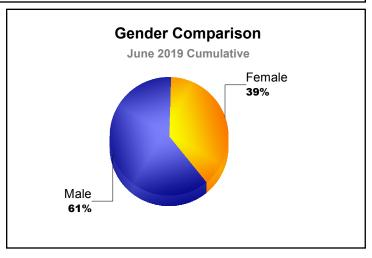
As of June 2019 Cumulative

Year	New Clubs	Dropped Clubs	Gain/ Loss Clubs	New Members	Charter Members	Reinstate Members	Transfer Members	Total Member Added	Total Members Dropped	Gain/ Loss Members
2014-2015	1	0	1	217	22	113	2	354	-318	36
2015-2016	1	-3	-2	170	26	7	3	206	-304	-98
2016-2017	1	-1	0	237	30	14	1	282	-228	54
2017-2018	0	0	0	99	3	13	9	124	-349	-225
2018-2019	2	0	2	197	60	10	6	273	-206	67
Average	1	-1	0	184	28	31	4	248	-281	-33









MBR0065 Page 1 of 1 10/3/2019 3:07:26PM